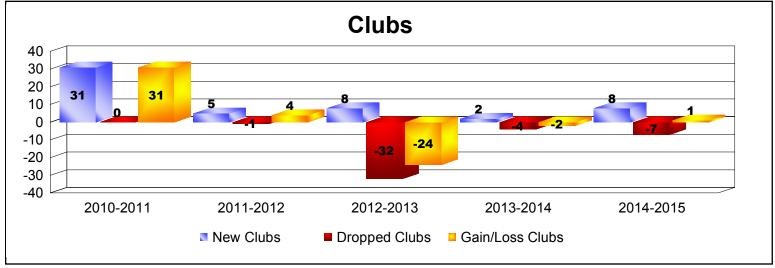
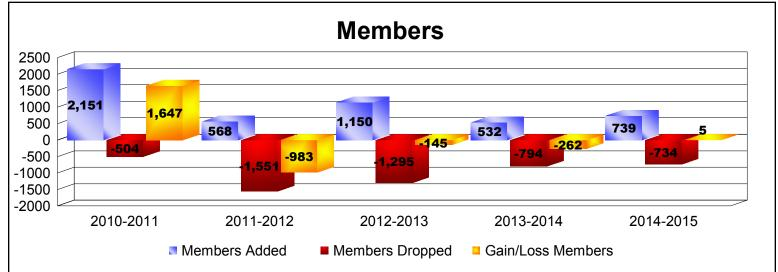
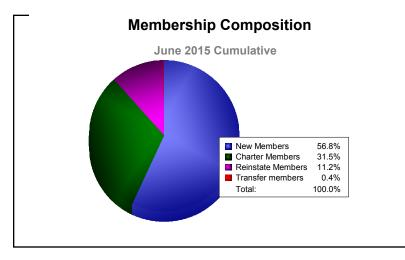
District 316 F

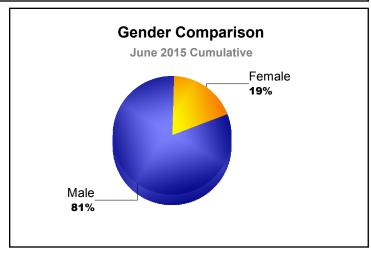
As of June 2015 Cumulative

Year	New Clubs	Dropped Clubs	Gain/ Loss Clubs	New Members	Charter Members	Reinstate Members	Transfer Members	Total Member Added	Total Members Dropped	Gain/ Loss Members
2010-2011	31	0	31	1155	974	18	4	2151	-504	1647
2011-2012	5	-1	4	304	139	118	7	568	-1551	-983
2012-2013	8	-32	-24	596	191	117	246	1150	-1295	-145
2013-2014	2	-4	-2	325	122	84	1	532	-794	-262
2014-2015	8	-7	1	420	233	83	3	739	-734	5
Average	11	-9	2	560	332	84	52	1028	-976	52









MBR0065 Page 1 of 1 7/23/2015 9:11:06AM